Class 1 Terminator for single conductor 15kV bare & jacketed concentric neutral power cable

Description

The Innovative Power Products MVT 1510UD series Class I terminator is a heatshrinkable 15kV termination for both bare and jacketed concentric neutral power cables. The IPP MVT 1510UDE series terminator is for applications where the terminator is exposed to precipitation or direct sunlight.

MVT kits provide a lightweight, compact and flexible alternative to porcelain terminators. These features allow the installation of the system in low profile switchgear and other enclosures requiring multiple cable-to-busbar connections. This termintor adds no significant weight to the cable, therefore no special hardware is required to support the completed termination. It can be connected directly to the cut-out or overhead line without a separate crossarm.

Versatility

MVT 1510UD kits cover a wide range of conductor sizes and shapes. They accommodate out-of-round or off-tolerance cables. The standard kits fit both bare concentric neutral, and jacketed concentric neutral power cables. Four (4) kit sizes cover all cable sizes from 2 AWG through 2000 kcmil.

Performance

MVT kits are factory engineered to provide fast and easy installation with reliable performance.

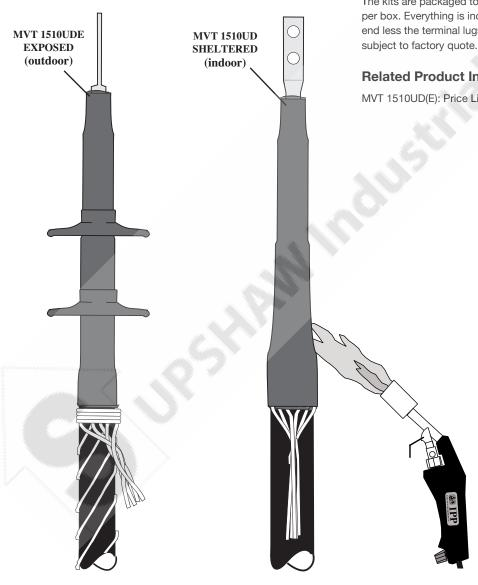
All MVT kits are designed to meet or exceed the requirements of IEEE-48 for Alternating Current Cable Terminations.

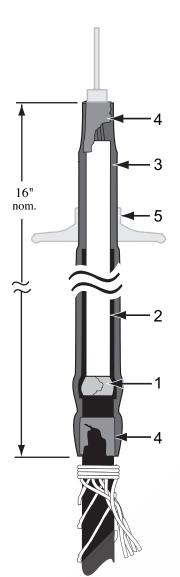
Convenient Packaging

The kits are packaged to provide one each, single-core terminator per box. Everything is included to terminate one single core cable end less the terminal lugs. Connectors can be supplied in the kits; subject to factory quote. See section 5 for connector information

Related Product Information

MVT 1510UD(E): Price List PL-630





Electrical Specifications: 15kV Related Accessories

Test Requirement	Value	MVT 1510UD
AC withstand, 1 minute (60 hz)	50 kV	PASS
DC withstand, 15 minutes	75 kV	PASS
Discharge Extinction Voltage (<3pC)	13 kV	> 13kV
Impulse withstand 1.2 x 50 µs (crest kV)	110 kV	> 110kV
Wet withstand, 10 seconds	45 kV	PASS
Dry withstand, 6 hours	35 kV	PASS
Continuous current rating	= Cable	= Cable

Bill of Materials: (Std. Pkg = 1 kit) Terminates 1 - 1/C cable end

Key	Item Description	Quantity	Supplied
1	Field Control Material	1 strip	In All Kits
2	Field Control Tubing	1 tube	In All Kits
3	Non-Tracking Tubing	1 tube	In All Kits
4	Sealant Strips	as required	In All Kits
-	Installation Guide	1 each	In All Kits

Options: Modification kits: requirements for one kit

Key	Item Description	Quantity	Nomenclature
5	Non-Tracking Sheds	3 per kit	E - Emod Kit**
-	Cable Cleaning Kit (Not Shown)	1 per kit	P - Pmod Kit**
-	Terminal Lugs	1 piece	Factory Quoted*

15kV Selection Guide

Conductor Range All Dimensions in Inches	Kit Catalog Number	Insulation Diameter	Jacket Diameter
2 - 3/0 AWG	MVT 1511UD	0.60 - 0.95	0.70 - 1.30
3/0 - 350 AWG	MVT 1512UD	0.80 - 1.25	0.90 - 1.75
500 - 1000 kcmil	MVT 1513UD	1.05 - 1.70	1.10 - 2.10
1250 - 2000 kcmil	MVT 1514UD	1.20 - 2.15	1.30 - 2.70

Ordering Information

- 1. Select the kit catalog number by the cable size. A standard package contains everything needed to terminate one (1) single-core (1/C) cables, less the connectors, for sheltered (indoor) use. Confirm the dimensions at the extremes of the size range.
- 2. Add the mod kit letter designation as needed to change the base kit:
 - E sheds are required for exposed (outdoor) environments.
 - P cable cleaning kit (Pmod)

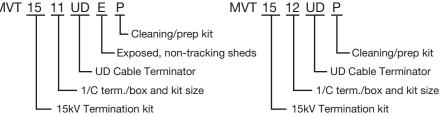
EXAMPLE:

For 1/C, 1 AWG, 15kV cable to be installed in an exposed (outdoor) environment, including a cable cleaning kit:

MVT 15 11 UD E Cleaning/prep kit Exposed, non-tracking sheds **UD Cable Terminator**

EXAMPLE:

For 1/C, 350 kcmil, 15kV cable to be installed in a sheltered (indoor) environment, including a cable cleaning kit:



^{*} CONNECTORS: To have connectors supplied in the kits, please refer to Section 5 in this catalog for connector selection information. The connectors must be ordered separately but can be packaged within the kits if detailed information is supplied. ** Supplied if specified. *** WRAPAROUND SLEEVE with stainless steel channel-Contact IPP for more information.